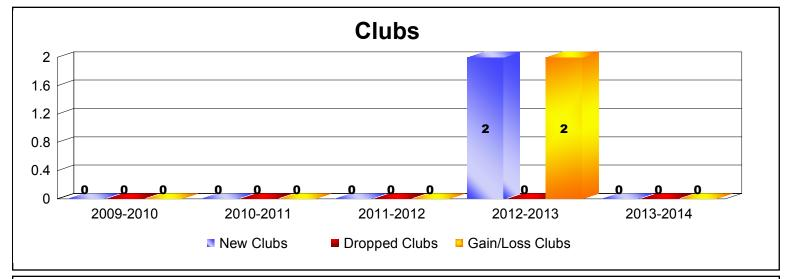
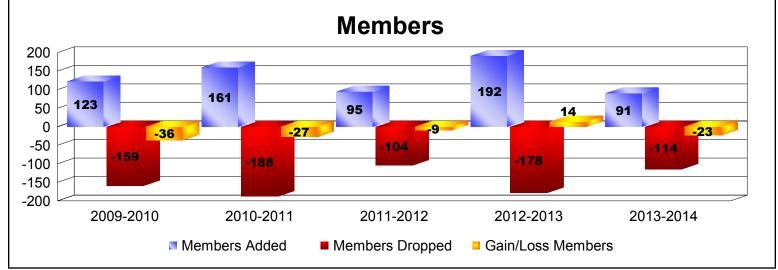
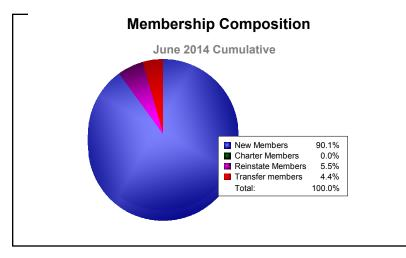
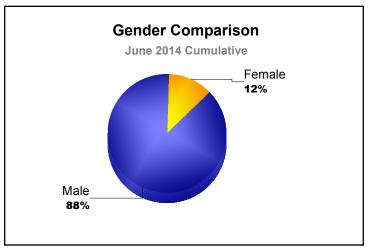
District 110CO As of June 2014 Cumulative

| Year | New Clubs | Dropped Clubs | Gain/ Loss Clubs | New Members | Charter Members | Reinstate Members | Transfer Members | Total Member Added | Total Members Dropped | Gain/ Loss Members |
|-----------|--------------|------------------|------------------------|----------------|--------------------|----------------------|---------------------|--------------------------|-----------------------------|--------------------------|
| 2009-2010 | 0 | 0 | 0 | 115 | 0 | 1 | 7 | 123 | -159 | -36 |
| 2010-2011 | 0 | 0 | 0 | 156 | 0 | 1 | 4 | 161 | -188 | -27 |
| 2011-2012 | 0 | 0 | 0 | 94 | 0 | 1 | 0 | 95 | -104 | -9 |
| 2012-2013 | 2 | 0 | 2 | 138 | 41 | 7 | 6 | 192 | -178 | 14 |
| 2013-2014 | 0 | 0 | 0 | 82 | 0 | 5 | 4 | 91 | -114 | -23 |
| Average | 0 | 0 | 0 | 117 | 8 | 3 | 4 | 132 | -149 | -16 |









MBR0065 Page 1 of 1 9/2/2014 12:29:46PM